

PISTON COMPRESSORS

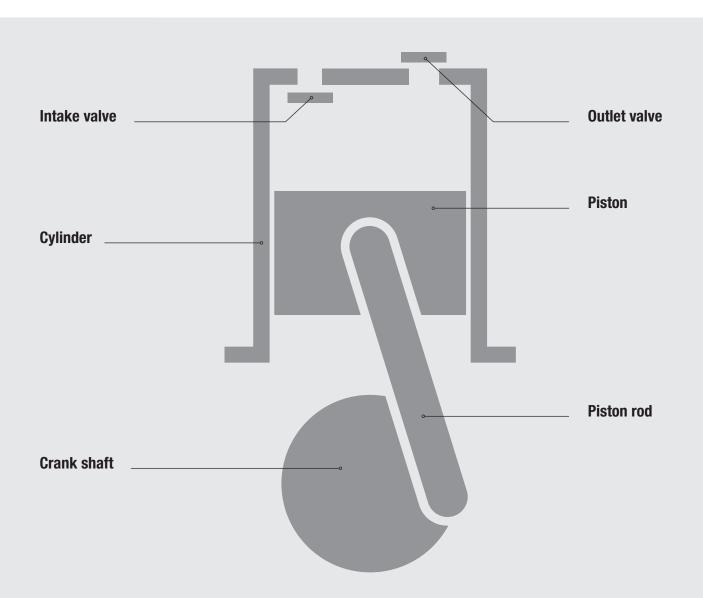
Over 100,000 compressed air users expect more when it comes to their compressed air supply. **BOGE air provides them with the air to work.**

BOGE piston compressors are the embodiment of reliability: for more than 80 years their robust and functional design has provided many users with a dependable and efficient compressed air supply. A large number of options — oil-free or oil-lubricated, equipped with compressed air receiver or refrigerant dryer, mobile or stationary — enables you to configure your individual compressor solution according to your requirements. And of course, each piston compressor comes with proven BOGE quality: long service life and low maintenance cost.

CONTENTS

PISTON COMPRESSORS	4
OIL-FREE PISTON COMPRESSORS	6
OIL-LUBRICATED PISTON COMPRESSORS	14
BOGE SERVICE	26

When did you last see a piston compressor work so **reliably**?



IDEALLY SUITED FOR FLUCTUATING COMPRESSED AIR DEMAND

Where compressed air supply does not require constant peak load operation BOGE piston compressors are the obvious choice being robust and perfectly able to manage high pressures – from small to medium demands.

Industry and trade need safe solutions: Therefore, BOGE piston compressors are engineered to provide dependable compressed air for a wide range of applications. A sophisticated design and uncompromising high quality workmanship ensures that BOGE piston compressors are without a doubt setting the standard when it comes to reliability and efficiency in operation.

A MODULAR CONCEPT

Using the piston compressor unit as a base, additional modules can be added to configure an individual compressed air system specifically designed to meet individually defined operating

requirements. The final compact unit is supplied ready for connection: for efficient and reliable operation in all types of applications.





Compressed air receiver




Refrigerant dryer



Membrane dryer

Piston compressor



ADVANTAGES OF BOGE PISTON COMPRESSORS



PROGRESSIVE

BOGE piston compressors have been engineered using the latest technological advancements. As an example, the innovative K series compressors utilise the push rod principle that enables completely oil free compressed air generation. Opting for a BOGE piston compressor means always keeping one step ahead of your competitors with safety and efficiency as standard.



RELIABLE

BOGE piston compressors are the reliable backbone of your compressed air supply – for both trade or industrial use. They have stood the test of time for more than 80 years throughout industry: robust, low maintenance and incomparably powerful.



DURABLE

Only top quality materials and the latest technology are used when designing and manufacturing BOGE piston compressors. Precisely manufactured to the smallest tolerances on modern CNC machines BOGE piston compressors are subject to extensive quality control before leaving production. This is why BOGE piston compressors are durable and robust.



FLEXIBLE

Thanks to the modular design principle, BOGE piston compressors can be easily upgraded. You decide for yourself - an oil-free or oil-lubricated system, a small, medium or variable output, with or without a receiver and/or refrigerant dryer. This allows you to have the optimum solution for your application.

The K Series: compact, cost efficient, consistently oil free. Construction advantages.



UNIQUE: THE PUSH ROD PRINCIPLE.

The BOGE K series is engineered to provide a cost effective source of oil free com-pressed air. It utilises an innovative push rod principle. This design reduces frictional forces and consequently reduces wear. The cylinder bore, in which the special com-pound coated piston moves, is made of a high strength aluminium-silicon alloy. As the push rod principle operates 100 percent oil free, neither the generated compressed air nor the accrued condensate, contain even the slightest trace of oil.

The innovation boost for oil free compressed air: The BOGE K series has been developed utilising the unique push rod system ensuring the absolutely efficient generation of oil free compressed air with extremely low wear and all in a compact design. The BOGE K series is the ideal solution for fluctuating compressed air demand regardless of whether used as a basic load or peak load machine in industry sectors that demand oil free air.



100 PERCENT OIL FREE

You can absolutely rely on the BOGE K series because the system is designed to work 100 percent oil free to prevent any contamination right from the start – producing consistently high quality and environmentally friendly compressed air. No oil in the compressed air, no oil in the condensate!




100 PERCENT DEMAND ORIENTED

The BOGE K series is engineered to adapt to your air requirements. Single stage generation up to 10 bar, multi stage generation up to 15 and/or 40 bar. With rated motor powers between 2.2 and 11 kW producing outputs between 244 and 1.296 l/min.



100 PERCENT ECONOMICALLY EFFICIENT

The BOGE K series provides benefits and savings in several ways: with regard to downstream air treatment; with regard to condensate disposal; with regard to service because of minimised maintenance and inspection costs; with regard to lifecycle costs because no oil changes are required at all, and with regard to power consumption because K stands for energy efficient operation.



LOW WEAR

The push rod with piston guide system optimises efficiency by reducing friction and wear. As a result, the service life of the piston coating is considerably higher – and your maintenance costs are kept consistently lower.



INTELLIGENT CONTROL SYSTEM

The K series machines is equipped with the BASIC control as standard or the FOCUS control as an option where the BOGE leakage monitor comes as a standard enabling you to monitor your compressed air network for leakages.



FLEXIBLE RANGES OF APPLICATION

The BOGE K series is, among others, successfully used in hospitals, the pharmaceutical industry, the food industry and in breweries – or wherever absolutely oil free compressed air, a compact design and efficiency play an important role.

Piston compressors **K 3** to **K 15** Compressor units **K 3-** to **K 15-**




Effective free air delivery: 244 - 1296 l/min, 9 - 46 cfm Pressure range: 10 - 40 bar, 150 - 600 psig Rated power: 2.2 - 11 kW, 3 - 15 HP





OIL-FREE SYSTEM

The K series does not use an oil-lubricated crosshead drive. It is therefore ideally suited to sensitive applications where absolutely oil free compressed air is paramount such as in the pharmaceutical and food industries.



PUSH ROD PRINCIPLE

BOGE developed the K series oil-free piston compressor utilising state-of-the-art compressor technology. The cylinder is mounted horizontally, and a centrally located crankshaft operates a push rod principle, ensuring the piston remains parallel in the cylinder. This innovation vastly reduces cylinder ring wear experienced in all conventional systems.



EFFICIENCY

As an oil-free compressor, the requirement for downstream air treatment is significantly reduced – if not eliminated with the K series. Therefore pressure losses experienced during the treatment process can be minimised or eradicated leading to a noticeable reduction in energy costs.



BASIC CONTROL

Optional the K series is available with the BOGE BASIC or FOCUS with pressure sensor technology and additional control functions.

This is how compact and cost efficient oil free compressed air can be:

The K series piston compressors have been developed utilising the innovative push rod principle providing absolutely oil-free compression – in an entirely new compact design. The K series has been specifically designed for the smaller compressed air user requiring 100% oil-free compressed air. And, available at an unbeatable cost effective price/performance ratio!

BOGE Model	Receiver volume	Max. pr	essure	Effectiv air del		Nomina drive		Dimensions silenced	Dimensions super-silenced	Weight silenced	Weight super- silenced
	Litres	bar	psig	l/min	cfm	kW	HP	W x D x H (mm)	W x D x H (mm)	kg	kg
КЗ		10	150	244	9.0	2.2	3.0	1012 x 804 x 784	1312 x 804 x 784	182	189
K 4		10	150	328	12.0	3.0	4.0	1012 x 804 x 784	1312 x 804 x 784	182	189
_		15	220	279	10.0	3.0	4.0	1012 x 804 x 784	1312 x 804 x 784	182	189
K 6		10	150	466	16.0	4.0	5.5	1012 x 804 x 784	1312 x 804 x 784	209	216
		15	220	420	15.0	4.0	5.5	1012 x 804 x 784	1312 x 804 x 784	209	216
K 8		10	150	648	23.0	5.5	7.5	1012 x 804 x 784	1312 x 804 x 784	225	232
		40	600	390	14.0	5.5	7.5	1012 x 804 x 784	1312 x 804 x 784	232	239
K 15		10	150	1296	46.0	11.0	15.0	1497 x 806 x 891	2097 x 806 x 891	379	391
		15	220	794	28.0	11.0	15.0	1497 x 806 x 891	2097 x 806 x 891	380	392
		40	600	780	27.5	11.0	15.0	1497 x 806 x 891	2097 x 806 x 891	380	392
К 3-	270	10	150	244	9.0	2.2	3.0	1770 x 804 x 1346	1770 x 804 x 1346	290	297
K 4-	270	10	150	328	12.0	3.0	4.0	1770 x 804 x 1346	1770 x 804 x 1346	290	297
K 4-	250	15	220	279	10.0	3.0	4.0	1630 x 804 x 1346	1630 x 804 x 1346	310	317
K 6-	270	10	150	466	16.0	4.0	5.5	1770 x 804 x 1346	1770 x 804 x 1346	320	327
K 6-	250	15	220	420	15.0	4.0	5.5	1630 x 804 x 1346	1630 x 804 x 1346	340	347
K 8-	270	10	150	648	23.0	5.5	7.5	1770 x 804 x 1346	1770 x 804 x 1346	330	337
K 8-	250	40	600	390	14.0	5.5	7.5	1630 x 804 x 1346	1630 x 804 x 1346	470	477
K 15-	270	10	150	1296	46.0	11.0	15.0	1770 x 806 x 1453	2097 x 806 x 1453	490	502
	250	15	220	794	28.0	11.0	15.0	1510 x 806 x 1453	2097 x 806 x 1453	510	522
	250	40	600	780	27.5	11.0	15.0	1560 x 806 x 1453	2097 x 806 x 1453	590	602

* Free air delivery according to VDMA 4362 at 80% max. pressure. Emitted sound pressure levels from 70 dB(A) according to DIN EN ISO 2151:2009

Further receiver sizes available on request.

Piston compressors **ASO 260** to **ASO 480** Compressor units **BSO 260-** to **BSO 480-**Duplex compressor packages **BSO 260-...D** to **BSO 480-...D**



Effective free air delivery: 156 - 367 l/min, 6 - 13 cfm Pressure range: 8 and 10 bar, 115 and 150 psig Rated power: 1.5 - 3.2 kW, 2 - 4 HP



BSOL 260-...D to BSOL 480-...D BSO 260-...D to BSO 480-...D

BSOL 260- to BSOL 480-BSO 260- to BSO 480-



OIL-FREE SYSTEM

Absolutely clean and oil free compressed air is guaranteed. These compressors are also known for their operational safety and dependable supply of compressed air.



FLEXIBILITY

A modular design concept ensures that each compressor can be built to meet the specific compressed air requirements for optimum performance. For this purpose, individual components are available: e.g. receivers, dual receivers, membrane dryers or super silencing.



EFFICIENCY

Every compressor can be adapted to meet specific demand: variable pressures and outputs ensure reliable and economic operation under base and peak load conditions.



COMPRESSED AIR TREATMENT

Option: a membrane dryer can be integrated which ensures compressed air drying without condensate fallout. The dryer does not require any additional space and operates without motor and in an energy efficient manner. **Oil-free compressed air for any type of requirement:** Ultimate flexibility and maximum reliability are key characteristics of these oil-free compressors. Due to their modular design the compressors can be specifically configured for the individual requirements of the customer – from variable pressures and outputs to optional components such as dual receivers or integrated membrane dryers.

BOGE	Flov	v capad	city			Flow ca	pacity			Com-	Number	Motor	Dimensions	Weight
Model	(Disj	olacem	ent)	8 bar	k. pressur (FAD as p 4362) 6 t	er	10 ba	k. pressur r (FAD as A 4362) 8	per	pressor speed	of cylinders		W x D x H	
	l/min	m³/h	cfm	l/min	m³/h	cfm	l/min m³/h cfm			min ⁻¹		kW	mm	kg
8 and 10 b	oar / 115	and 15	50 psig	standard										
ASO 260	260	15.6	9	176	10.6	6	156	9.4	5.5	1450	1	1.5	765x408x582	69
ASO 370	370	22.2	13	275	16.5	10	256	15.4	9.0	1450	1	2.2	765x408x582	69
ASO 480	480	28.8	17	367	22.0	13	339	20.3	12.0	1450	1	3.2	765x408x582	70
8 and 10 b	oar / 115	i and 1	50 psig	super-sile	enced									
ASOL 260	260	15.6	9	176	10.6	6	156	9.4	5.5	1450	1	1.5	915x480x730	121
ASOL 370	370	22.2	13	275	16.5	10	256	15.4	9.0	1450	1	2.2	915x480x730	121
ASOL 480	480	28.8	17	367	22.0	13	339	20.3	12.0	1450	1	3.2	915x480x730	123

BOGE	Re-	Flo	w capac	ity			Flow ca	pacity			Com-	Num-	Motor	Dimensions	Weight
Model	ceiver	(Dis	placeme	ent)	Max	(. pressu	re	Max	x. pressu	re	pressor	ber of		W x D x H	
	volume					(FAD as			r (FAD as		speed	cylin-			
			1			4362) 6			A 4362) 8			ders			
	Litres	l/min	m³/h	cfm	l/min	m³/h	cfm	l/min	m³/h	cfm	min ⁻¹		kW	mm	kg
8 and 10 ba	i <mark>r / 115 a</mark>	nd 150	psig sta	andard											
BSO 260-	150	260	15.6	9	176	10.6	6	156	9.4	5.5	1450	1	1.5	1425x535x1045	133
BSO 370-	150	370	22.2	13	275	16.5	10	256	15.4	9.0	1450	1	2.2	1695x535x1045	133
BSO 480-	270	480	28.8	17	367	22.0	13	339	20.3	12.0	1450	1	3.2	1470x600x1190	133
8 and 10 ba	r / 115 a	nd 150	psig su	per-sile	enced										
BSOL 260-	150	260	15.6	9	176	10.6	6	156	9.4	5.5	1450	1	1.5	1425x535x1232	180
BSOL 370-	150	370	22.2	13	275	16.5	10	256	15.4	9.0	1450	1	2.2	1425x535x1232	180
BSOL 480-	270	480	28.8	17	367	22.0	13	339	20.3	12.0	1450	1	3.2	1470x600x1340	180

BOGE	Re-	Flo	w capacit	y			Flow o	capacity			Com-	Number	Motor	Dimensions	Weight
Model	ceiver	(Dis	splacemen	it)	Ma	x. pressu	re	М	ax. press	ure	pressor	of		W x D x H	
	volume					r (FAD as			ar (FAD a		speed	cylin-			
			2.0			A 4362) 6			NA 4362)			ders			
	Litres	l/min			l/min	m³/h	cfm	l/min	m³/h	cfm	min ⁻¹		kW	mm	kg
8 and 10 bar / 1	15 and 1	50 psig s	standard												
BSO 260D	270	2x260	2x15.6	2x 9	2x176	2x10.6	2x 6	2x156	2x 9.4	2x 5.5	2x1450	2x1	2x1.5	1825x700x1225	240
BSO 370D	270	2x370	2x22.2	2x13	2x275	2x16.5	2x10	2x256	2x15.4	2x 9.0	2x1450	2x1	2x2.2	1825x700x1225	240
BSO 480D	270	2x480	2x28.8	2x17	2x367	2x22.0	2x13	2x339	2x20.3	2x12.0	2x1450	2x1	2x3.2	1825x700x1225	240
8 and 10 bar / 1	15 and 1	50 psig s	super-sil	enced											
BSOL 260D	270	2x260	2x15.6	2x 9	2x176	2x10.6	2x 6	2x156	2x 9.4	2x 5.5	2x1450	2x1	2x1.5	1965x605x1340	335
BSOL 370D	270	2x370	2x22.2	2x13	2x275	2x16.5	2x10	2x256	2x15.4	2x 9.0	2x1450	2x1	2x2.2	1965x605x1340	335
BSOL 480D	270	2x480	2x28.8	2x17	2x367	2x22.0	2x13	2x339	2x20.3	2x12.0	2x1450	2x1	2x3.2	1965x605x1340	335

Compressor unit **BSO 480** Compressor station **BSO 480 DM**

Effective free air delivery: 284 – 367 l/min, 10 – 13 cfm Pressure range: 8 and 10 bar, 115 and 150 psig Rated power: 3.2 kW, 4 HP



Compressor unit **BSO**

Piston compressor installed directly onto tandem horizontal receivers (super-silenced version: BSOL)





Compressor unit **BSO DM**

Piston compressor installed directly onto tandem horizontal receivers with membrane dryer (super-silenced version: BSOL)



BOGE Model	Re- ceiver volu- me		v capac placemo		8 bar	k. pressu (FAD as	re per	10 ba	k. pressi r (FAD a: \ 4362) 8	s per	Com- pressor speed		Motor	Dimensions W x D x H	
	Litres	I/min	m³/h	cfm	I/min	VDMA 4362) 6 bar I/min m³/h cfm			m³/h	cfm	min⁻¹	uoro	kW	mm	kg
8 and 10 b	ar / 115	and 150) psig s	tandard											
BSO 480	2x18	480	28.8	17	367	22	13	339	20.3	12	1450	1	3.2	780x530x 930	110
8 and 10 b	ar / 115	and 150) psig s	uper-sil	enced										
BSOL 480	2x18	480	28.8	17	367	22	13	339	20.3	12	1450	1	3.2	940x600x1230	210

BOGE	Re-	Flov	v capac	ity		F	low ca	pacity			Com-	Num-	Motor	Dimensions	Weight
Model	ceiver	(Disp	olaceme	ent)	Max	pressu	re	Мах	. pressu	re	pres-	ber of		W x D x H	
	volu-				8 bar	8 bar (FAD as per			(FAD as	s per	sor	cylin-			
	me				VDMA	4362) 6	bar	VDMA	4362) 8	bar	speed	ders			
	Litres	l/min	m³/h	cfm	l/min	l/min m³/h cfm			m³/h	cfm	min ^{−1}		kW	mm	kg
8 and 10 bar / 1	8 and 10 bar / 115 and 150 psig standard														
BSO 480 DM	2x18	480	28.8	17	329	19.7	12	284	17	10	1450	1	3.2	780x535x 930	115
8 and 10 bar / 1	15 and	150 psi	g supei	r-silen	ced										
BSOL 480 DM	2x18	480	28.8	17	329	19.7	12	284	17	10	1450	1	3.2	940x600x1230	215

BOGE BOOSTER SRMV 390 to SRHV 470



Effective free air delivery: 937 – 7320 l/min, 33 – 258 cfm (depending on booster pressure) Maximum pressure: 15 and 40 bar, 220 and 600 psig Rated power: 5.5 – 18.5 kW, 7.5 – 25 HP





FLEXIBILITY AND EFFICIENCY

Input and final pressures can be easily modified on the BOGE Booster providing a universal compressor to meet varying pressure requirements. It is also worth bearing in mind that boosting the pressure of an existing network will result in reduced energy consumption.



INTEGRATED OIL LEVEL MONITORING

Oil level monitoring comes standard with the BOGE Booster ensuring increased operating safety and reduced maintenance costs.



PRE-FILTER

A pre-filter comes standard with the BOGE Booster to optimise intake air quality. This serves to prevent damage in aggressive environments and maintains operational integrity.



VENTILATION WITH CONDENSATE DRAIN

Ventilation with condensate drain is an optional extra for the BOGE Booster; it is compact and does not require any additional space. **Optimised for extremely high pressures:** Do you require particularly high pressures for specific applications in your compressed air network? The BOGE Booster takes pre-compressed and already treated compressed air from an existing network or a low pressure compressor and boosts it to the desired higher pressure – absolutely cost efficient!

BOGE Model	Flow ca (Displac		Flow	capaci	ty at bo	oster	Flow ca (FAD a		Com- pressor	Num- ber of	Мо	tor	Dimensions W x D x H	Weight
				5 bar		10 bar	DIN 1	945)	speed	cylin-				
	l/min	cfm	l/min	cfm	l/min	cfm	I/min	cfm	min-1	ders	kW	HP	approx. mm	approx. kg
15 bar / 220 ps	sig standa	rd												
SRMV 390-5	390	14	2340	83	-	-	2135	75	920	2	5.5	7.5	1300x740x890	210
SRMV 510-5	509	17	3054	108	-	-	2728	96	1200	2	7.5	10.0	1300x740x890	215
SRMV 720-5	719	25	4314	152	-	-	3766	133	1130	3	11.0	15.0	1300x740x874	260
SRMV 920-5	919	32	5514	195	-	-	4901	173	830	4	15.0	20.0	1350x740x960	330
SRMV 390-10	390	14	-	-	4290	151	4155	147	920	2	5.5	7.5	1300x740x890	210
SRMV 570-10	564	20	_	-	6204	219	5586	197	1330	2	7.5	10.0	1300x740x890	215
SRMV 720-10	719	25	-	-	7909	279	7320	258	1130	3	11.0	15.0	1300x740x874	260
40 bar / 600 ps	sig super-	silenced												
SRHV 200-5	205	7	1230	44	-	-	937	33	830	2	5.5	7.5	1300x740x890	240
SRHV 250-5	248	9	1488	53	-	-	1150	41	1010	2	7.5	10.0	1300x740x890	215
SRHV 450-5	443	16	2658	94	-	-	2117	75	1200	3	11.0	15.0	1300x740x874	260
SRHV 540-5	535	19	3210	113	-	-	2573	91	1450	3	15.0	20.0	1300x740x874	270
SRHV 170-10	170	6	-	-	1870	66	1575	56	695	2	7.5	10.0	1300x740x890	245
SRHV 280-10	278	10	_	-	3058	108	2680	94	1130	2	11.0	15.0	1300x740x890	250
SRHV 420-10	417	15	-	-	4587	162	3976	140	1130	3	15.0	20.0	1300x740x874	270
SRHV 470-10	469	17	-	-	5159	182	4559	164	1270	3	18.5	25.0	1300x740x874	250

Piston compressors **RM 2500** to **RM 6200** Piston compressors **RH 2400** to **RH 2830**

Effective free air delivery: 1800 - 4840 l/min, 70 - 170 cfm Maximum pressure: 10 - 30 bar, 150 - 440 psig Rated power: 18.5 - 45 kW, 30 - 61 HP





RELIABILITY

BOGE piston compressors work according to a time proven principle which is characterised by reliability, efficiency and robustness. Designed for long-term performance, BOGE piston compressors ensure maximum operating safety even under the most arduous of conditions.



HIGH QUALITY

Quality pays off: Since only top quality components are selected in the manufacture of BOGE piston compressors you will benefit from a long service life and low maintenance costs – advantages you will enjoy indefinitely.



BASE AND PEAK LOAD OPERATION

BOGE piston compressors can be used intermittently as base or peak load compressors, thus optimising compressed air supply with maximum efficiency. The ideal solution for high outputs: The RM and RH series piston compressors are designed for those applications that require higher pressure outputs. They operate reliably and efficiently and deliver up to 4,840 l/min / 220 cfm – and are so robust that you need not worry about your compressed air supply.

BOGE Model	Flow ca (Displac		Flow ca (FAD a		Com- pressor	Number of	Mot	or	Dimensions W x D x H	Air dis-	Weight	Cooling air requirement
			DIN 1	945)	speed	cylinders				charge		
	l/min	cfm	l/min	cfm	min ⁻¹		kW	HP	mm		approx. kg	m³/h
10 bar standar	d											
RM 3350	3360	120	2720	100	1300	3	22.0	30	1600x 800x1500	DN 40	620	5600
RM 3650	3620	130	2930	110	1400	3	30.0	41	1600x 800x1500	(PN 16)	640	6700
RM 5000	5030	180	4040	145	1300	4	38.0	52	1600x 800x1500	DN 40	740	9300
RM 6200	6200	220	4840	170	1600	4	45.0	61	1600x 800x1500	(PN 16)	760	11000
15 bar standar	d											
RM 2500	2500	90	1880	70	950	3	18.5	24	1600x 800x1500		600	4700
RM 2950	2950	100	2330	80	1150	3	22.0	30	1600x 800x1500	DN 40	620	5600
RM 3300	3340	120	2670	90	1300	3	30.0	41	1600x 800x1500	(PN 16)	640	6700
RM 3600	3600	130	2900	100	1400	3	37.0	50	1600x 800x1500		675	9300
25 and 30 bar s	standard											
RH 2400	2400	90	1800	60	930	4	22.0	30	1600x 770x1500		680	5600
RH 2830	2830	100	2160	80	1100	4	37.0	50	1600x 770x1500		680	9300

TOP AIR Piston compressors SC 3 to SC 20



Effective free air delivery: 283 - 1913 l/min, 10 - 68 cfm Maximum pressure: 10 and 15 bar, 150 and 220 psig Rated power: 2.2 - 15 kW, 3 - 20 HP







MODULAR DESIGN

TOP AIR compressors offer a space saving solution thanks to a compact design. They are supplied ready for connection to the airline and electric power supply.

SUPER SOUND INSULATION

The compressor is equipped with super sound insulation as standard – no additional footprint space is required.



INTEGRATED SWITCH CABINET

An IP54 switch cabinet contains the compressor control with advanced pressure sensor technology as well as star delta starting – each compressor is completely pre-wired and ready for connection.



CONTROL

The BOGE FOCUS control is the standard compressor control and provides numerous control and monitoring features.

Intelligent and space saving piston compressor: The TOP AIR compressor successfully combines the advantages of a piston compressor with the advanced features of a modern control and monitoring system. Intelligent monitoring controls both compressed air generation and treatment whilst at the same time ensures absolute operational efficiency. Comfortable and reliable operation in an unbeatable compact design!

BOGE Model	Flow capac (Displaceme		Flow ca (FAD a	-	Compressor speed	Number of	Мо	tor	Dimensions W x D x H	Weight
	l/min	cfm	VDMA I/min	4362) cfm	min ⁻¹	cylinders	kW	HP	approx. mm	approx. kg
10 bar super	-silenced									
SC 6	710	25	542	20	730	2	4.0	5.5	830x1120x1570	341
SC 8	970	35	734	26	1010	2	5.5	7.5	830x1120x1570	363
SC 10	1330	47	1009	36	920	3	7.5	10.0	830x1120x1570	389
SC 15	2030	72	1508	54	1050	4	11.0	15.0	830x1120x1570	453
SC 20	2600	92	1913	68	1350	4	15.0	20.0	830x1120x1570	463
15 bar super	-silenced									
SC 3	320	12	283	10	650	2	2.2	3.0	830x1120x1570	337
SC 4	450	16	394	14	920	2	3.0	4.0	830x1120x1570	343
SC 6	610	22	541	19	625	3	4.0	5.5	830x1120x1570	368
SC 8	800	29	693	25	830	3	5.5	7.5	830x1120x1570	390
SC 10	1100	39	928	33	1130	3	7.5	10.0	830x1120x1570	397
SC 15	1640	58	1319	47	1130	4	11.0	15.0	830x1120x1570	463
SC 20	2030	72	1615	58	1400	4	15.0	20.0	830x1120x1570	473

Emitted sound pressure levels from 60 dB(A) according to DIN EN ISO 2151:2009

Piston compressors **SR 270** to **SR 2600** Compressor unit **SB 270-** to **SB 2600-**



Effective free air delivery: 185 - 1913 l/min, 6.5 - 68 cfm Maximum pressure: 10 - 35 bar, 150 - 515 psig Rated power: 1.5 - 15 kW, 2 - 20 HP



SR 270 to SR 475




SB 270- to SB 475-SB 710- to SB 2600-SBM 320- to SBM 2030-



RELIABILITY

BOGE piston compressors work according to a proven principle that is characterised by reliability, efficiency and robustness. Designed for long-term performance, BOGE piston compressors ensure maximum operating reliability even in the most arduous conditions.



HIGH QUALITY

Quality pays off: Since only top quality components are used in the manufacture of BOGE piston compressors you will benefit from a long service life and low maintenance costs – advantages you will enjoy indefinitely.



BASE AND PEAK LOAD OPERATION

BOGE piston compressors can be used intermittently as base or peak load compressors, thus optimising compressed air supply with maximum efficiency.



FLEXIBILITY

The modular design concept allows you to individually choose the type of compressor and the size of the receiver you require to meet your operating requirements.

For those compressed air users who require higher pressures:

SR and SB series piston compressors reliably and efficiently produce pressures up to 35 bar / 515 psig. A proven compression principle guarantees totally dependable compressed air supply for those applications requiring higher pressures.

BOGE Model	Flow ca (Displac		Flow ca (FAD a VDMA	is per	Com- pressor speed	Number of cylinders	Μο	tor	Dimensions W x D x H	Weight
	l/min	cfm	l/min	cfm	min ⁻¹		kW	HP	mm	kg
10 bar / 150	psig standar	ď								
SR 270	270	9.5	185	6.5	650	1	1.5	2.0	910x410x620	120
SR 370	370	13.0	260	9.0	900	1	2.2	3.0	910x410x620	120
SR 475	475	17.0	340	12.0	1150	1	3.0	4.0	910x410x620	120
SR 710	710	25.0	542	20.0	730	2	4.0	5.0	1300x740x890	180
SR 970	970	35.0	734	26.0	1010	2	5.5	7.5	1300x740x890	200
SR 1330	1330	47.0	1009	36.0	920	3	7.5	10.0	1300x740x900	215
SR 2030	2030	72.0	1508	54.0	1050	4	11.0	15.0	1330x740x930	275
SR 2600	2600	92.0	1913	68.0	1350	4	15.0	20.0	1330x740x930	285
15 bar / 220	psig standar	ď								
SRM 320	320	12.0	283	10.0	650	2	2.2	3.0	1330x700x890	160
SRM 450	450	16.0	394	14.0	920	2	3.0	4.0	1330x700x890	175
SRM 610	610	22.0	541	19.0	625	3	4.0	5.0	1300x740x900	200
SRM 800	800	29.0	693	25.0	830	3	5.5	7.5	1300x740x900	220
SRM 1100	1100	39.0	928	33.0	1130	3	7.5	10.0	1300x740x900	230
SRM 1640	1640	58.0	1319	47.0	1130	4	11.0	15.0	1330x740x930	280
SRM 2030	2030	72.0	1615	58.0	1400	4	15.0	20.0	1330x740x930	295
35 bar / 515	psig standar	ď								
SRH 330	330	12.0	272	10.0	680	2	3.0	4.0	1300x700x890	170
SRH 460	460	17.0	373	13.0	950	2	4.0	5.0	1300x700x890	185
SRH 660	660	24.0	509	18.0	680	3	5.5	7.5	1300x740x900	225
SRH 940	940	33.0	706	25.0	970	3	7.5	10.0	1300x740x900	225
SRH 1250	1250	45.0	942	33.0	1290	3	11.0	15.0	1300x740x900	260

BOGE Model	Receiver volume	Flow ca (Displac		Flow ca (FAD a		Com- pressor	Number of	Mo	tor	Dimensions W x D x H	Weight
				VDMA	4362)	speed	cylinders				
	Litres	l/min	cfm	l/min	cfm	min ⁻¹		kW	HP	mm	kg
10 bar / 150	psig standar	d									
SB 270-	150	270	9.5	185	6.5	650	1	1.5	2.0	1540x480x1030	160
SB 370-	150	370	13.0	260	9.0	900	1	2.2	3.0	1540x480x1030	160
SB 475-	150	475	17.0	340	12.0	1150	1	3.0	4.0	1640x570x1160	210
SB 710-	350	710	25.0	542	20.0	730	2	4.0	5.0	1930x740x1470	305
SB 970-	350	970	35.0	734	26.0	1010	2	5.5	7.5	1930x740x1470	325
SB 1330-	500	1330	47.0	1009	36.0	920	3	7.5	10.0	1920x740x1530	380
SB 2030-	750	2030	72.0	1508	54.0	1050	4	11.0	15.0	2000x750x1720	510
SB 2600-	750	2600	92.0	1913	68.0	1350	4	15.0	20.0	2000x750x1720	520
15 bar / 220	psig standar	d									
SBM 320-	350	320	12.0	283	10.0	650	2	2.2	3.0	1720x700x1440	280
SBM 450-	350	450	16.0	394	14.0	920	2	3.0	4.0	1720x700x1440	295
SBM 610-	350	610	22.0	541	19.0	625	3	4.0	5.0	1930x740x1470	360
SBM 800-	500	800	29.0	693	25.0	830	3	5.5	7.5	1920x740x1530	435
SBM 1100-	500	1100	39.0	928	33.0	1130	3	7.5	10.0	1920x740x1530	445
SBM 1640-	750	1640	58.0	1319	47.0	1130	4	11.0	15.0	2000x870x1720	575
SBM 2030-	750	2030	72.0	1615	58.0	1400	4	15.0	20.0	2000x870x1720	525

Piston compressors **SRD 125** and **SRD 250** Compressor unit **SBD 125-** and **SBD 250-**Duplex compressors **SBD 125-...D** and **SBD 250-...D**



Displacement: 125 and 250 l/min, 4.5 and 9 cfm Maximum pressure: 10 and 15 bar, 150 and 220 psig Rated power: 0.75 and 1.5 kW, 1 and 2 HP

SBDL 125- to SBDL 250-







MODULAR DESIGN

The compact design ensures the compressor fits neatly into the space available – even where this may be limited. An intelligent layout of component parts such as the short pipe runs, further serves to minimise flow losses.



HIGH QUALITY

Quality pays off: Since only top quality components are used in the manufacture of BOGE piston compressors you will benefit from a long service life and low maintenance costs – advantages you will enjoy indefinitely.



FLEXIBILITY

The modular design concept allows you to individually choose the type of compressor and the size of the receiver you require to meet your operating requirements.



EFFICIENCY

Every compressor can be adapted to meet specific demand: variable pressures and outputs ensure reliable and economic operation under base and peak load conditions. As flexible, as piston compressors can be: The SRD / SBD series has a large number of optional extras. You can also specify your compressor be upgraded with a horizontal air receiver or a refrigerant dryer. All components are completely pre-assembled at our factory and are supplied ready for use. As a result you receive a compressed air system especially configured to your specific application and requirements.

BOGE Model		low capacity isplacement		Compressor speed	Number of	Moto)r	Dimensions W x D x H	Compressed air	Weight
	l/min	m³/h	cfm	min ⁻¹	cylinders	kW	HP	mm	connection	kg
10 bar / 150	D psig stand	ard								
SRD 125	125	7.5	4.5	1450	1	0.75	1	470x275x340	DN 12	32
SRD 250	250	15.0	9.0	1450	2	1.50	2	485x345x335	DN 12	38
10 bar / 150) psig super	-silenced								
SRDL 125	125	7.5	4.5	1450	1	0.75	1	600x400x475	DN 12	61
SRDL 250	250	15.0	9.0	1450	2	1.50	2	600x400x475	DN 12	67
15 bar / 220	15 bar / 220 psig standard, for intermittent operation									
SRMD 125	125	7.5	4.5	1450	1	0.75	1	470x275x340	DN 12	32
SRMD 250	250	15.0	9.0	1450	2	1.50	2	485x345x335	DN 12	38

BOGE Model	Receiver volume		w capac placeme	-	Compressor speed	Number of	Moto	r	Dimensions W x D x H	Compressed air	Weight
	Litres	I/min	m³/h	cfm	min ⁻¹	cylinders	kW	HP	mm	connection	kg
10 bar / 150 psig	standard										
SBD 125-	18	125	7.5	4.5	1450	1	0.75	1	530x300x645	G 1/4	42
SBD 250-	18	250	15.0	9.0	1450	2	1.50	2	525x300x650	G 1/4	51
10 bar / 150 psig	super-siler	nced									
SBDL 125-	50	125	7.5	4.5	1450	1	0.75	1	1025x405x875	G ³ / ₈	74
SBDL 250-	50	250	15.0	9.0	1450	2	1.50	2	1025x405x875	G ³ / ₈	84
15 bar / 220 psig	5 bar / 220 psig standard, for intermittent operation										
SBMD 125-	50	125	7.5	4.5	1450	1	0.75	1	850x350x720	G ³ / ₈	54
SBMD 250-	50	250	15.0	9.0	1450	2	1.50	2	850x350x705	G ³ / ₈	63

BOGE Model	Receiver volume				Compressor speed	Number of cylinders	Motor		Dimensions W x D x H	Compressed air	Weight
	Litres	l/min	m³/h	cfm	min ⁻¹		kW	HP	mm	connection	kg
10 bar / 150 ps	ig standard	1									
SBD 125D	150	2 x 125	2x 7.5	2 x 4.5	1450	2 x 1	2 x 0.75	2 x 1	1450x550x840	G ¹ / ₂	140
SBD 250D	150	2 x 250	2 x 15.0	2 x 9.0	1450	2 x 2	2 x 1.50	2 x 2	1450x550x845	G ¹ / ₂	157
10 bar / 150 psig super-silenced											
SBDL 125D	150	2 x 125	2 x 7.5	2 x 4.5	1450	2 x 1	2 x 0.75	2 x 1	1585x520x980	G 1/2	195
SBDL 250D	150	2 x 250	2 x 15.0	2 x 9.0	1450	2 x 2	2 x 1.50	2 x 2	1585x520x980	G ¹ / ₂	210

Piston compressors **SRD 350** to **SRD 1000** Compressor unit **SBD 350-** to **SBD 1000-**Compressor station **SBD 350-**...**DB** to **SBD 1000-...DB**



Effective free air delivery: 260 - 730 l/min, 9.5 - 26 cfm Maximum pressure: 10 and 15 bar, 150 and 220 psig Rated power: 2.2 - 6.3 kW, 3 - 8.5 HP



SBD 350-...DB to SBD 1000-...DB SBMD 350-...DB to SBMD 1000-...DB

SBDL 350-...DB to SBDL 1000-...DB SBMDL 350-...DB to SBMDL 1000-...DB



MODULAR DESIGN

The compact design ensures the compressor fits neatly into the space available – even where this may be limited. An intelligent layout of component parts such as the short pipe runs, further serves to minimise flow losses.



FLEXIBILITY

The modular design concept allows you to individually choose the type of compressor and the size of the receiver you require to meet your operating requirements.



HIGH QUALITY

Quality pays off: Since only top quality components are used in the manufacture of BOGE piston compressors you will benefit from a long service life and low maintenance costs – advantages you will enjoy indefinitely.



REFRIGERANT DRYER

For those applications requiring dry compressed air, a refrigerant dryer is available as an optional extra and can be integrated for a space saving solution.

BOGE Model	Flow cap (Displace		Flow ca (FAD a VDMA	s per	Compressor speed	Number of cylinders	Mo	tor	Dimensions W x D x H	Weight
	l/min	cfm	l/min	cfm	min ⁻¹		kW	HP	mm	kg
10 bar standa	rd									
SRD 350	350	12.5	260	9.5	1420	1	2.2	3.0	765x408x582	69.5
SRD 500	500	17.5	370	13.0	1420	1	3.2	4.5	765x408x582	70.5
SRD 700	700	25.0	515	18.5	1420	2	4.0	5.5	690x520x584	96.5
SRD 1000	1000	35.5	730	26.0	1420	2	6.3	8.5	690x520x584	104.5
10 bar super-s	silenced									
SRDL 350	350	12.5	260	9.5	1420	1	3.2	4.5	915x480x730	121.0
SRDL 500	500	17.5	370	13.0	1420	1	3.2	4.5	915x480x730	123.0
SRDL 700	700	25.0	515	18.5	1420	2	5.5	7.5	1035x565x805	149.0
SRDL 1000	1000	35.5	730	26.0	1420	2	6.3	8.5	1035x565x805	157.0
15 bar standa	rd									
SRMD 350	350	12.5	297	10.5	1420	2	3.2	4.5	775x520x575	70.0
SRMD 500	500	17.5	425	15.0	1420	2	4.0	5.5	775x520x575	76.0
15 bar super-s	silenced									
SRMDL 350	350	12.5	297	10.5	1420	2	3.2	4.5	1035x565x805	121.0
SRMDL 500	500	17.5	425	15.0	1420	2	5.5	7.5	1035x565x805	128.0

BOGE Model	Receiver volume	Flow ca (Displac		Flow ca (FAD a VDMA	s per	Com- pressor speed	Number of cylinders	Mo	tor	Dimensions W x D x H	Weight
	Litres	l/min	cfm	l/min	cfm	min ⁻¹		kW	HP	mm	kg
10 bar standard											
SBD 350-	270	350	12.5	260	9.5	1420	1	2.2	3.0	1000x405x 980	123
SBD 500-	270	500	17.5	370	13.0	1420	1	3.2	4.5	1000x405x 980	123
SBD 700-	270	700	25.0	515	18.5	1420	2	4.0	5.5	1470x600x1140	200
SBD 1000-	270	1000	35.5	730	26.0	1420	2	6.3	8.5	1470x600x1140	240
10 bar super-silen	ced										
SBDL 350-	270	350	12.5	260	9.5	1420	1	3.2	4.5	1161x480x1135	170
SBDL 500-	270	500	17.5	370	13.0	1420	1	3.2	4.5	1161x480x1135	170
SBDL 700-	270	700	25.0	515	18.5	1420	2	5.5	7.5	1470x600x1385	255
SBDL 1000-	500	1000	35.5	730	26.0	1420	2	6.3	8.5	1845x700x1505	325
15 bar standard											
SBMD 350-	250	350	12.5	297	10.5	1420	2	3.2	4.5	1656x650x1125	200
SBMD 500-	350	500	17.5	425	15.0	1420	2	4.0	5.5	1610x700x1160	225
15 bar super-silen	ced										
SBMDL 350-	250	350	12.5	297	10.5	1420	2	3.2	4.5	1656x650x1415	260
SBMDL 500-	350	500	17.5	425	15.0	1420	2	5.5	7.5	1770x700x1450	285

BOGE Model	Receiver volume	Flow ca (Displac		Flow ca (FAD a VDMA	is per	Com- pressor speed	Number of cylinders	Mo	tor	Dimensions W x D x H	Weight
	Litres	l/min	cfm	l/min	cfm	min ⁻¹		kW	HP	mm	kg
10 bar standard*											
SBD 350DB	270	350	12.5	260	9.5	1420	1	2.2	3.0	1735x605x1305	215
SBD 500DB	270	500	17.5	370	13.0	1420	1	3.2	4.5	1735x605x1305	220
SBD 700DB	270	700	25.0	515	18.5	1420	2	4.0	5.5	1735x605x1305	245
SBD 1000DB	500	1000	35.5	730	26.0	1420	2	6.3	8.5	1790x700x1405	340
10 bar super-siler	nced*										
SBDL 350DB	270	350	12.5	260	9.5	1420	1	3.2	4.5	1795x605x1340	260
SBDL 500DB	270	500	17.5	370	13.0	1420	1	3.2	4.5	1795x605x1340	265
SBDL 700DB	270	700	25.0	515	18.5	1420	2	5.5	7.5	1795x605x1340	292
SBDL 1000DB	500	1000	35.5	730	26.0	1420	2	6.3	8.5	2105x700x1505	380
15 bar standard*											
SBMD 350DB	350	350	12.5	297	10.5	1420	2	3.2	4.5	1800x660x1355	271
SBMD 500DB	350	500	17.5	425	15.0	1420	2	4.0	5.5	1800x660x1355	280
15 bar super-siler	nced*										
SBMDL 350DB	350	350	12.5	297	10.5	1420	2	3.2	4.5	1935x660x1455	350
SBMDL 500DB	350	500	17.5	425	15.0	1420	2	5.5	7.5	1935x660x1455	350

* Max. compressor pressure

READY FOR ACTION WORLDWIDE: BOGE Service Support – Worldwide

PEACE OF MIND NOW COMES IN FOUR PACKAGES!

From inspection to the premium maintenance package – the choice is yours! There is a BOGE maintenance package to meet the level of service cover you require. Once you have selected your maintenance package you can simply sit back and enjoy the peace of mind that comes with maintenance from BOGE.

FULL SERVICE	 all work including replacement parts and maintenance components maintenance work within 24 hours manufacturer's warranty up to 10 years free of charge commissioning optional: BOGE plant management BOGE remote diagnostics tool airstatus
PREMIUM MAINTENANCE	 24 months warranty maintenance material (BOGE cairpacs) discount on replacement parts individual on-site support disposal of working materials and used parts no emergency flat rate
MAINTENANCE	 discount on commissioning all recommended maintenance work
INSPECTION	 travel time working hours pro-active support

The Contract term on all packages is 24 months. In addition, BOGE bestcair warranty is also available. For more information and terms and conditions please contact your BOGE service consultant.

Service your added value! Maximised reliability and economic efficiency are not the only technical advantages that BOGE has to offer. Our comprehensive service support program will ensure your BOGE compressed air system remains in tip top condition. Wherever you need us, whatever we can do for you: BOGE Service Support is always readily available close by – competent, to the highest standards, and always one step ahead.

©восе best*cair*

BOGE BESTCAIR

BOGE best*cair* enables you to extend your factory warranty up to 5 years: 2 years factory warranty with 3 years additional best*cair* warranty – the choice is yours. Furthermore, cairplan ensures manufacturer's recommended maintenance schedule of new and existing equipment at the specified service intervals. For more information email bestcair@boge.com



BOGE ORIGINAL PARTS

Only original BOGE spare parts have the manufacturer's technological edge. You can be confident when opting for BOGE original spare parts in the service of your BOGE compressed air system will ensure that the integrity of the compressor is maintained, efficiency is retained and your peace of mind is sustained.



ALWAYS NEARBY

BOGE has a network of dedicated service technicians and certified partners at its disposal to help you worldwide with your installation, upgrading, commissioning or approval, maintenance, repair, or inspection: You can rely on the know-how and experience of our qualified experts – at all times. Hotline Mobile Service: +49 5206 601-130



EMERGENCY ASSISTANCE

In the case of an emergency where immediate technical support is required, the BOGE product support trouble shooters or the BOGE Helpline team are available to you 24/7. **Product Support Hotline:** +49 5206 601-140 **BOGE Helpline:** +49 170 4400444



AIR AUDITS

By analysing your existing compressed air system, our energy efficiency experts can identify where savings can be made. The BOGE AIReport includes measurement of: dew point control, vibration control, leakage, noise, oil check and TAN check.



TRAINING COURSES

The BOGE Compressed Air College was established in order to train and certify internal employees and external partners as qualified BOGE Service Technicians. Attendance of training courses held in the in-house training centre further assist in refreshing existing BOGE Service Technician's knowledge at regular intervals. For four generations, customers from mechanical engineering, industry and trade have relied on BOGE know-how when it comes to planning, developing and manufacturing compressed air systems. They are fully aware of the fact that BOGE AIR is more than just ordinary compressed air: utmost safety, outstanding efficiency, excellent quality, maximised flexibility along with dependable service are the ingredients to transform BOGE AIR into air to work with – in Germany, in Europe and in more than 120 countries around the world.

Our ranges of services include the following:

- Energy efficient systems development
- Plant design and engineering
- System control and visualisation
- Oil-free piston and screw compressors
- Oil injected screw compressors and oil lubricated piston compressors
- Compressed air treatment
- Compressed air distribution and storage
- Compressed air accessories
- Compressed air service



BOGE KOMPRESSOREN Otto Boge GmbH & Co. KG

P.O. Box 10 07 13 · 33507 Bielefeld Otto-Boge-Straße 1–7 · 33739 Bielefeld Fon +49 5206 601-0 · Fax +49 5206 601-200 info@boge.com · www.boge.com